

FinCENGTO: Wember of the CATIC Family of Companies What You Need to Know

FinCEN GTO

Effective Date: October 22, 2023



TABLE OF CONTENTS



Background

Information Collection and Reporting Requirements

Penalties for Noncompliance

Attorney-Client Privilege Not Applicable

Contact Information



Background



Who is FinCEN?

- FinCEN = Financial Crimes Enforcement Network
 - A bureau of the U.S. Treasury Department
- Mission: "to safeguard the financial system from illicit use and combat money laundering and promote national security through the collection, analysis, and dissemination of financial intelligence and strategic use of financial authorities."
- Authority:
 - Bank Secrecy Act
 - Currency and Financial Transactions Reporting Act of 1970
 - USA PATRIOT Act of 2001



What is a GTO?

- GTO = Geographic Targeting Order
- Order imposing additional recordkeeping and reporting requirements on domestic financial institutions or nonfinancial trades or businesses in a specific geographic area for transactions involving certain amounts of United States currency or monetary instruments





Information Collection & Reporting Requirements



The Basics

- Who: Financial Crimes Enforcement Network (FinCEN)
- What: Geographic Targeting Order (GTO)
- When: effective October 22, 2023 through April 18, 2024
 - *Can be renewed

Triggering Factors

Transaction must include **EACH** of these factors to be a Covered Transaction

Residential Property	Real property that is used primarily as a 1-4 family dwelling	
Located in Specified Counties	 Suffolk, Middlesex, Bristol, Essex, Norfolk, or Plymouth County, MA Fairfield or Litchfield County, CT Miami-Dade, Broward, Palm Beach, Hillsborough, Pasco, Pinellas, Manatee, Sarasota, Charlotte, Lee, and Collier County, FL Boroughs of Brooklyn, Queens, Bronx, Staten Island, or Manhattan in New York City, New York Cook County, Illinois 	
Purchaser is Not an Individual	Purchased by a Legal Entity (a non-publicly traded corporation, LLC, partnership, or other similar business entity)	
Purchase Price is At or Above the Threshold	Threshold: \$300,000	
Purchase Was Made with a Form of Cash	Forms include: Currency Business check Money order in any form Certified check Traveler's check Personal check Virtual currency	
Purchase Was Without a Bank Loan	Or without other similar form of external financing	



CATIC Title Commitment Requirement

If a transaction meets these criteria, the following language MUST be included in every Commitment for Title Insurance in Schedule B, Part 1:

This transaction may be subject to a federal requirement to collect additional information regarding the purchase of the Land. Federal laws authorize the U.S. Department of Treasury to collect this information about transactions in specific geographic areas. This Title cannot be insured until all of the required information is collected by the Issuing Agent and submitted to the U.S. Treasury Department.



Information to be Collected

If a transaction qualifies as a Covered Transaction, the CATIC Title agent must collect the following information:



Information about the *identity of the individual primarily responsible for representing the Legal Entity* (as defined above), including a copy of this individual's driver's license, passport, or other similar identifying documentation



Information about the *identity of the Purchaser*, defined as the Legal Entity that is purchasing residential real property as part of a Covered Transaction



Information about the *identity of the Beneficial Owner(s)*, defined as each individual who, directly or indirectly, owns 25% or more of the equity interests of the Purchaser, including a copy of each Beneficial Owner's driver's license, passport, or other similar identifying documentation

Information to be Collected (cont.)



Date of closing



Total purchase price of the real property and the method of payment



Address of real property





Accessing and Submitting a FinCEN GTO Report



- CATIC Title agents who are involved in a Covered Transaction must report the transaction to FinCEN
- CATIC Title agents must file a FinCEN Currency Transaction Report within 30 days of the closing
- Within 5 days of submission, CATIC Title agents must provide a copy of the submitted Currency Transaction Report to CATIC Title by:
 - Email to: <u>SMaggiola@catictitle.com</u> OR
 - Mail to: CATIC Title Insurance Company

ATTN: GTO Filing

660 White Plains Road, Suite 570

Tarrytown, NY 10591



Step 1a

In order to electronically file a Currency Transaction Report, CATIC Title agents must <u>first</u> create a BSA E-Filing User account by visiting:

https://bsaefiling.fincen.treas.gov/Enroll_Now.html



Enroll **Becoming a Registered BSA E-Filer Initial User Designation** Supervisory User Registration **Ouick Links** System Requirements Downloading the Adobe Reader File Individual FBAR Documentation **RMSB Website RMSB** Information

Becoming a Registered BSA E-Filer

In order to file BSA data on behalf of an institution (i.e. filing organization), the person that will serve as the liaison between BSA E-Filing and the filing organization must enroll as the initial Supervisory User on behalf of the organization.

ATTENTION FBAR FILERS: Individuals filing the Report of Foreign Bank and Financial Accounts (FinCEN Report 114 - FBAR) are NOT REQUIRED to register in order to file; instead, use the <u>File FBAR</u> method to file the FBAR as an individual.

Examples of institutions that file BSA data include:

- Large institutions, such as publicly traded corporations
- Smaller institutions, such as unincorporated sole proprietorships, personal service corporations, or similar small business entities
- Financial institutions, such as banks, insurance companies, money services businesses, broker-dealers, and casinos
- Non-financial institutions, such as dealers in precious metals and car dealers



Step 1b

If you have already created an account with the BSA E-Filing System, you may log in at https://bsaefiling.fincen.treas.gov/main.html



About BSA E-Filing-

The BSA E-Filing System supports electronic filing of Bank Secrecy Act (BSA) forms (either individually or in batches) through a FinCEN secure network. BSA E-Filing provides a faster, more convenient, more secure, and more cost-effective method for submitting BSA forms. Learn more about BSA E-Filing here.

News

Oct 05 2021 FinCEN Provides FBAR Relief to Victims of Rec...

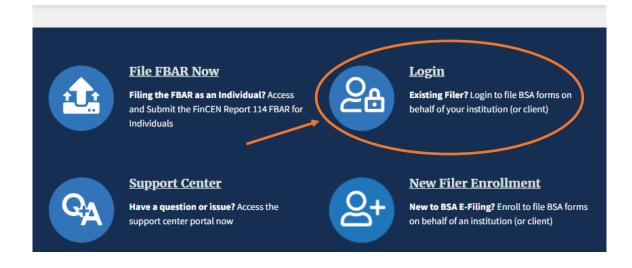
Aug 13 2021 Update to Secure Message and Batch Validation...

Jun 10 2021 BSA E-Filing Website Modernization (Private S...

May 27 2020 BSA E-Filing Website Modernization

Mar 19 2020 New Secure Data Transfer Mode (SDTM) Server D...

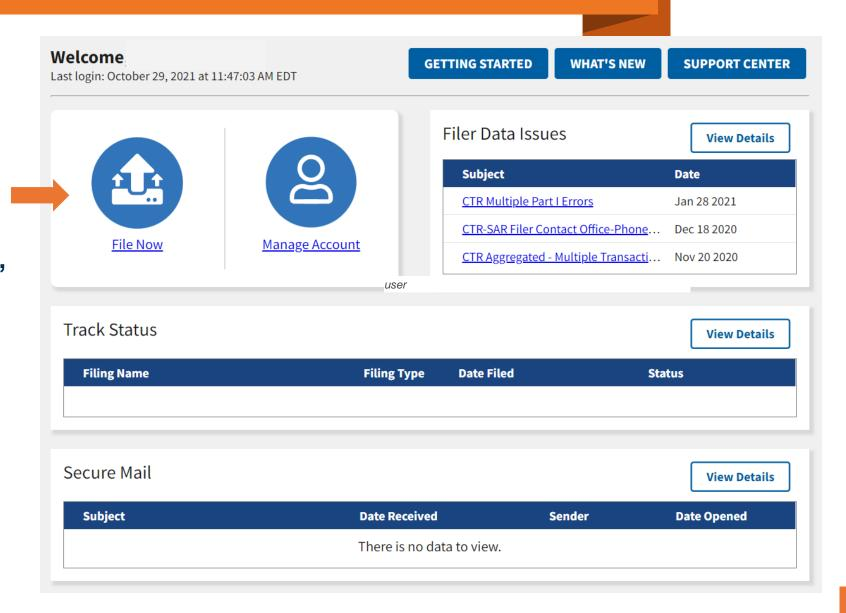
More News





Step 2

Once logged into the system, click on "File Now" on the homepage to access the FinCEN report you will need to complete and submit







CATIC Title agents can access the
Currency Transaction Report (CTR)
(Report 112) template located under
"Form Type" by downloading the file.
Agents may also save this template to
their personal device to use for all
FinCEN GTO filings

File FinCEN Reports

Use this page to file the following FinCEN Bank Secrecy Act (BSA) reports: Form 8300, Report 112 (CTR), Report 110 (DOEP), Report 114 (FBAR), Report 107 (RMSB), and Report 111 (SAR).

*This page supports both discrete and batch PDF submissions.

Submit BSA Report

Attach your completed discrete or batch pdf report below, enter your PIN, and click Submit.

Choose File No file chosen

Enter 8-digit PIN Submit

REMINDER:



- Please do not attach XML batches directly to this page; instead, download and attach the batch pdf (below) that corresponds with your prepared batch XML.
- Both discrete and batch pdf reports muser

Download BSA Report (PDF)

If you are filing a new report, download the latest copy from the table below (previously downloaded reports may also be filed). Then, prepare the report (new or saved) offline, electronically sign with your PIN, save a local copy for your records, and close the report in preparation for submission (see 'Submit BSA Report' above).

IMPORTANT! Before you download a report, please ensure the following action items are complete:



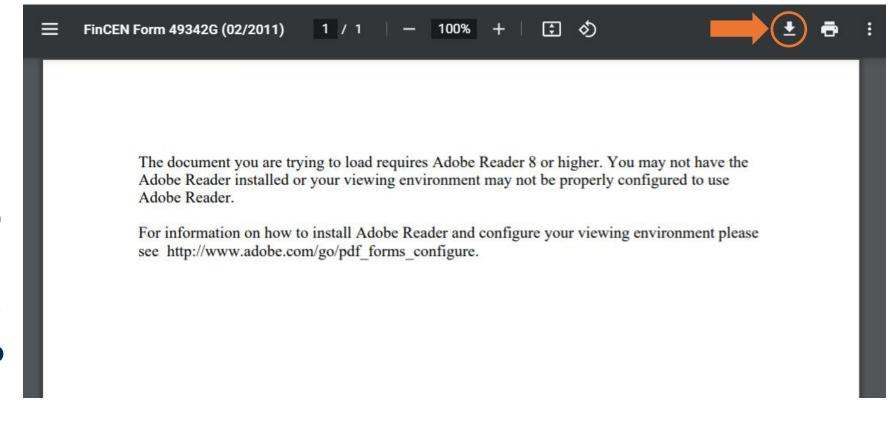
- Install Adobe Reader / Acrobat Reader (if not yet installed, click <u>here</u> to download and <u>here</u> for more information).
- Disable your browser's built-in pdf viewer (click <u>here</u> for more information).

Form Type	Discrete	Batch
FinCEN Form 8300 - Report of Cash Payments Over \$10,000 Received in a Trade or Business	Download	Download
FinCEN Report 112 - Currency Transaction Report (CTR)	Download	Download
FinCEN Report 110 - Designation of Exempt Person (DOEP)	Download	Download
FinCEN Report 114 - Report of Foreign Bank and Financial Accounts (FBAR)	Download	Download
FinCEN Report 107 - Registration of Money Services Business (RMSB)	Download	n/a
FinCEN Report 111 - Suspicious Activity Report (SAR)	Download	Download



Step 3 (cont.)

Note: You may need to click to download the form in order to access it, even if you have Adobe Reader 8 or higher. You can save the form to your computer and upload it to the BSA E-Filing System upon completion







Upon completing the CTR, you may upload the report by clicking "Choose File" under "Submit BSA Report" and entering the PIN assigned to you by the BSA E-Filing System. Once complete, click, "Submit."

File FinCEN Reports

Use this page to file the following FinCEN Bank Secrecy Act (BSA) reports: Form 8300, Report 112 (CTR), Report 110 (DOEP), Report 114 (FBAR), Report 107 (RMSB), and Report 111 (SAR).

*This page supports both discrete and batch PDF submissions.

Submit BSA Report

Attach your completed discrete or batch pdf report below, enter your PIN, and click Submit.



Choose File No file chosen

Enter 8-digit PIN

Submit

REMINDER:



- Please do not attach XML batches directly to this page; instead, download and attach the batch pdf (below) that corresponds with your prepared batch XML.
- Both discrete and batch pdf reports must be signed with your PIN and saved locally prior to submission.

Download BSA Report (PDF)

If you are filing a new report, download the latest copy from the table below (previously downloaded reports may also be filed). Then, prepare the report (new or saved) offline, electronically sign with your PIN, save a local copy for your records, and close the report in preparation for submission (see 'Submit BSA Report' above).

IMPORTANT! Before you download a report, please ensure the following action items are complete:



- Install Adobe Reader / Acrobat Reader (if not yet installed, click <u>here</u> to download and <u>here</u> for more information).
- Disable your browser's built-in pdf viewer (click here for more information).

Form Type	Discrete	Batch
FinCEN Form 8300 - Report of Cash Payments Over \$10,000 Received in a Trade or Business	<u>Download</u>	Download
FinCEN Report 112 - Currency Transaction Report (CTR)	Download	Download
FinCEN Report 110 - Designation of Exempt Person (DOEP)	Download	Download
FinCEN Report 114 - Report of Foreign Bank and Financial Accounts (FBAR)	Download	Download
FinCEN Report 107 - Registration of Money Services Business (RMSB)	Download	n/a
FinCEN Report 111 - Suspicious Activity Report (SAR)	Download	Download



For help filing, contact the FinCEN Help Desk at (866) 346-9478 or FRC@FinCEN.gov

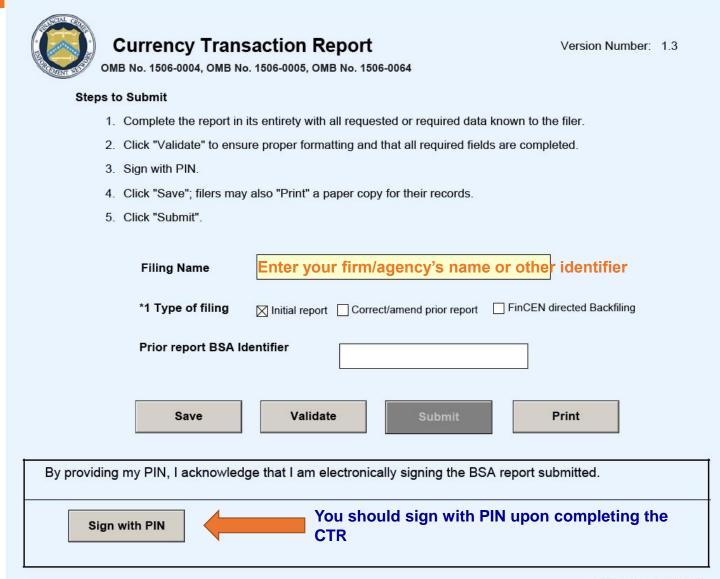




How to Fill out a Currency Transaction Report



Page 1





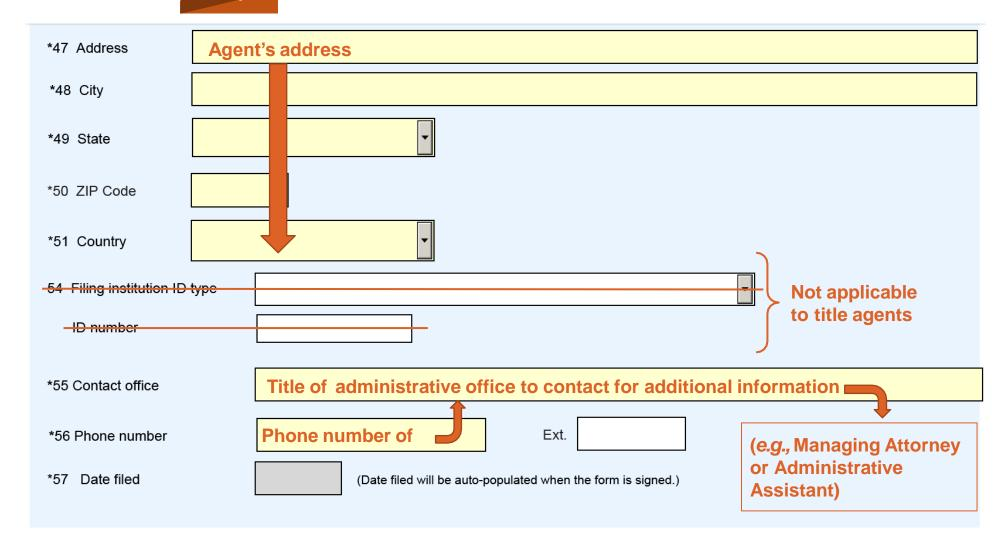
Page 2

Home	Filing Institution Contact Information	Step 2. Transaction Location(s) Information	Step 3. Person(s) Involved Information	Step 4. Amount and Type of Transaction(s)
Part IV Filing Institution Contact Information				
*52 Type of financial institution		Other		
Other (specify)	Title Insurance Comp	Title Insurance Company		
*43 Primary federal regulator	I	Internal Revenue Service (IRS)		
-53 If 52a - Casino/Card Club is checked, indicate type (check only one)				
State licensed easine Tribal authorized casine Card club Other				
*44 Legal name of filing institution	on			
45 Alternate name, e.g. trade n	me, DBA REGTO1023			
*46 EIN				



Page 2 (cont.)

Page 2 (cont.)



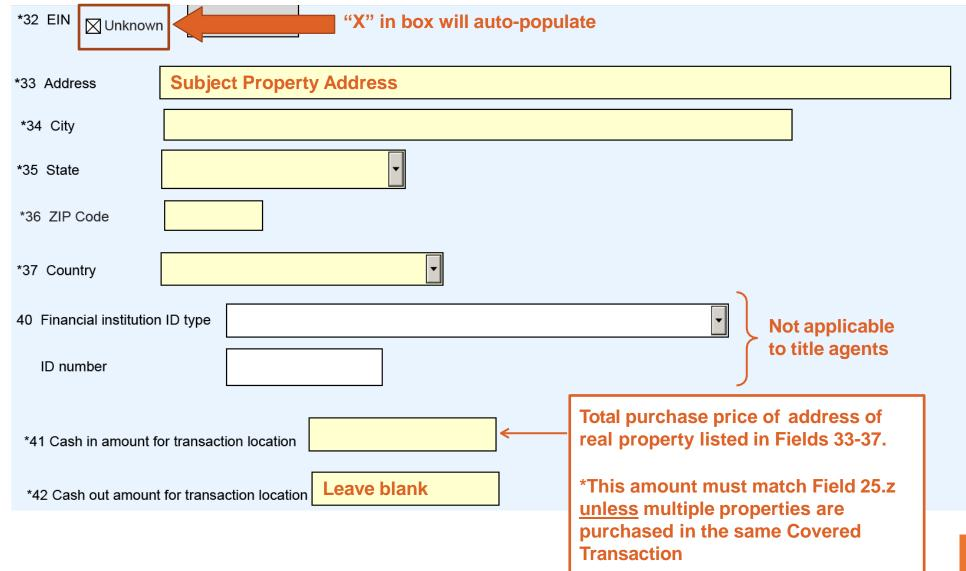


Page 3

HOILE .	. Filing Institution Step 2. Transaction Lotact Information	Step 3. Person(s) Involved Information	Step 4. Amount and Type of Transaction(s)	
Part III Transaction Location Would you like to insert all applicable	1 of 1 filing institution information into Part III?	Yes	Select "+" as necessary to allow for the reporting of multiple property	
*38 Type of financial institution	Other	•	addresses	
Other (specify)	Property Address (Enter Address in Item 33 -37)			
*29 Primary federal regulator	Unknown			
39 If 38a - Casino/Card Club is checked, indicate type (check only one) Not applicable to title agents State licensed casino Tribal authorized casino Card club Other				
*30 Legal name of financial institution N/A				
31 Alternate name, e.g. trade name, DBA Optional field				

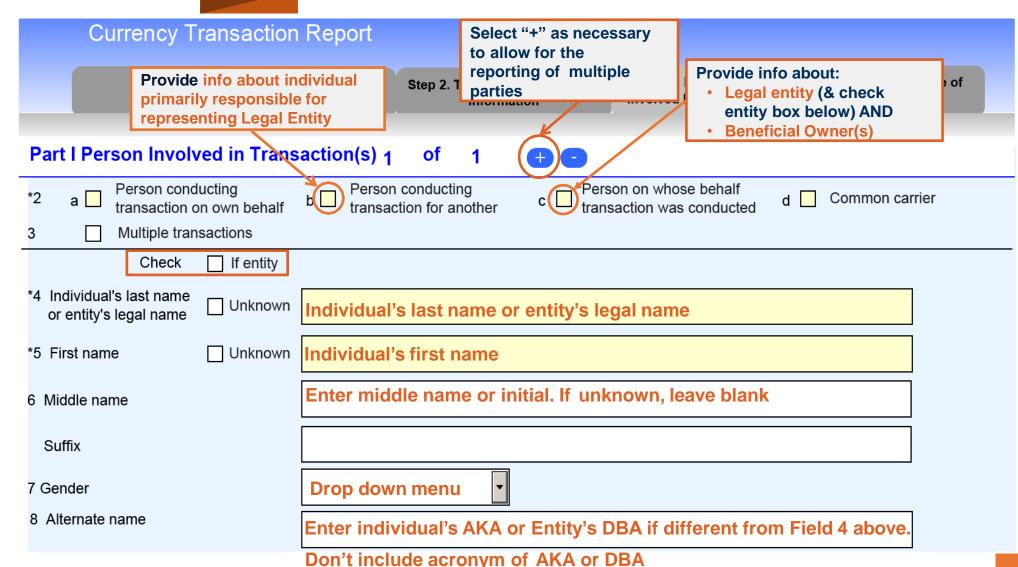


Page 3 (cont.)





Page 4





Page 4 (cont.)

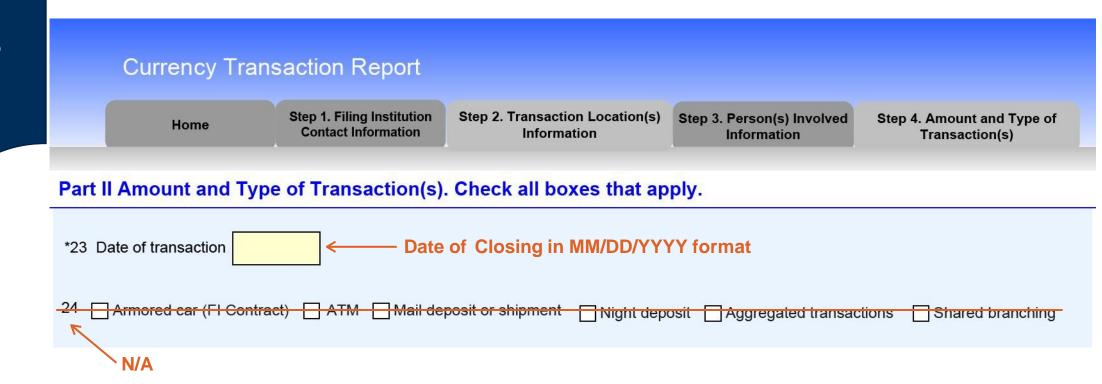
9 Occupation or type of business	Enter specific information. FinCEN template has guidance	
9a NAICS Code	N/A	
*10 Address Unknown	Address of individual or entity identified in Field 4	
*11 City		
*12 State Unknown	*13 ZIP/Postal Code Unknown	
*14 Country Unknown		
*15 TIN Unknown		
*17 Date of birth Unknown	Info for individual or entity identified in Field 4	
18 Contact phone number	Include if known Ext.	
19 E-mail address	Include if known	



GTO requires agents to "obtain and record" (retain a copy) of each individual's driver's license, passport, or other similar Page 4 identifying information and provide a description of that documentation in Field 20 here. (cont.) *20 Form of identification used to verify identity Unknown Driver's license/State ID Passport Alien Registration Other Number Issuing State Country 21 Cash in amount for individual or entity listed in Item 4 Account number N/A 22 Cash out amount for individual or entity listed in Item 4 Account number



Page 5



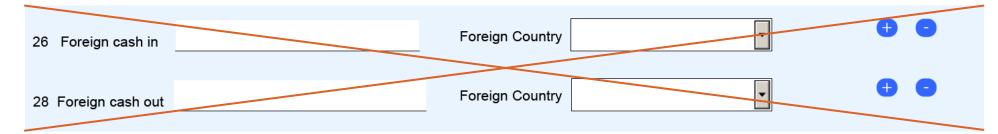


Page 5 (cont.)





Page 5 (cont.)



Not applicable to title agents



After Filing the Currency Transaction Report

- Record Retention Requirement
 - Agents must retain all records relating to compliance with this GTO for a period of 5
 years from the last day that this Order is effective
 - *<u>Remember</u>: this Order will likely be renewed. In the event of a renewal, retain records for 5 years from any renewal periods
 - Store records in a manner that is reasonably accessible
 - Make records available to FinCEN or any other appropriate law enforcement or regulatory agency, upon request



Tools to Help

CATIC Title has provided a number of tools to help agents comply with the GTO

To access these resources, please visit https://catictitle.com/new-york/resources/fincen-gto



FinCEN GTO

A copy of the GTO issued by FinCEN



Covered Transaction Worksheet

Helps agents determine whether a transaction is reportable



FinCEN GTO Guide

Provides a detailed description of the GTO reporting requirements



Information Collection Form

Helps agents collect information necessary for completing the GTO report



FinCEN GTO Instructional Overview

Provides instruction for filling out the GTO report



GTO FAQs

Provides guidance from FinCEN regarding common questions asked about the GTO





Penalties for Noncompliance



Penalties for Noncompliance

CATIC Title agents may be liable for civil and criminal penalties for violating any terms of the GTO

Criminal Penalties		
Type of Violation	Penalty	
Willful violation	Up to \$250,000 fine and 5 years in prison	
Willful violation while violating another law of the U.S.	Up to \$500,000 fine and 10 years in prison	
Structuring or assisting in structuring a transaction to avoid the	Fine in accordance with title 18, United States Code and up to	
currency transaction reporting	five years in prison	

Civil Penalties		
Type of Violation	Penalty	
Willful violation (a separate violation occurs for each day the violation continues and each location where a violation occurs)	Greater of the amount involved (up to \$100,000) or \$25,000	
Failure to file a report, material misstatement or omission	Not to exceed the amount involved in the transaction	
Structuring or assisting in structuring a transaction to avoid the currency transaction reporting	Not to exceed the amount involved in the transaction	
Negligence	Not to exceed \$500 or \$50,000 if a pattern of negligence is found	





Attorney-Client Privilege





- Attorney-Client Privilege CANNOT be invoked to withhold from the government information that is necessary to comply with the GTO
 - United States v. Goldberger & Dubin, P.C., 935 F.2d 501 (2nd Cir. 1991), holding that, absent special circumstances, attorneys were required to disclose client information on IRS disclosure forms
 - United States v. Leventhal, 961 F.2d 936 (11th Cir. 1992), holding that state bar ethical rules do not constitute a "special circumstance" that would protect clients' names and fee arrangements from disclosure

Contact Information

Questions may be directed to Stephen Maggiola at SMaggiola@catictitle.com

